Sadhana Education Society's

Registered under Society's Act of 1860 & Bombay Public Trust Act 1950 | Linguistic (Gujarati) Minority Institution

# L. S. RAHEJA COLLEGE OF ARTS & COMMERCE (AUTONOMOUS)

NAAC Accredidated B++ (3rd Cycle) | ISO Certified 9001:2015 & 21001:2018

Ref.No. LSRC/Notice/ABC IDs/24-25/234

Date: 25.04.2025

### NOTICE

## **DEGREE - AIDED / UNAIDED**

All the FY students are hereby informed that you are required to link your ABC ID in the University of Mumbai portal.

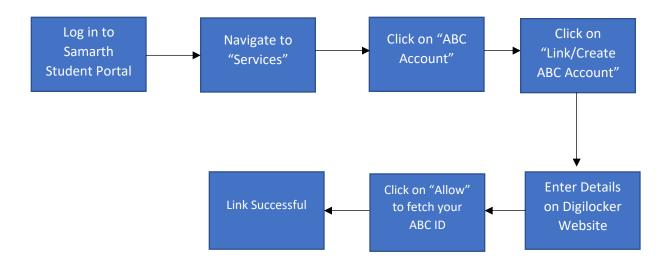
Kindly note that, the process of linking of your ABC ID is attached herewith. The necessary details required for generation of ABC ID, Kindly check college website by clicking this link <a href="https://www.lsraheja.org/roll-call-list/#prnernlist">https://www.lsraheja.org/roll-call-list/#prnernlist</a>

If you are unable to link your ABC ID, you may visit college office from 24.04.2025 to 30.04.2025 (Timing: 09.30 am to 3.00 pm) Those students who will not link ABC ID for those result will be on hold.

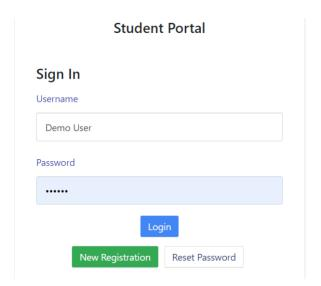
DR. VAISHALI PANDYA VICE-PRINCIPAL



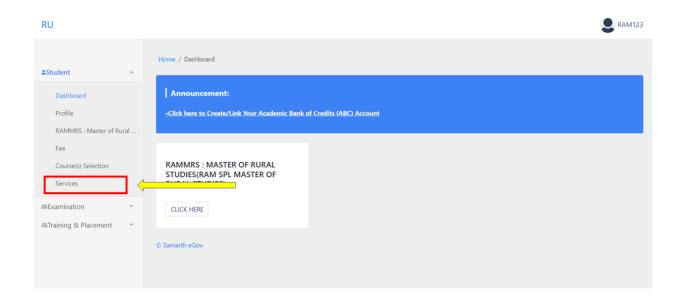
# Steps to Link your ABC Account in Samarth Student Portal



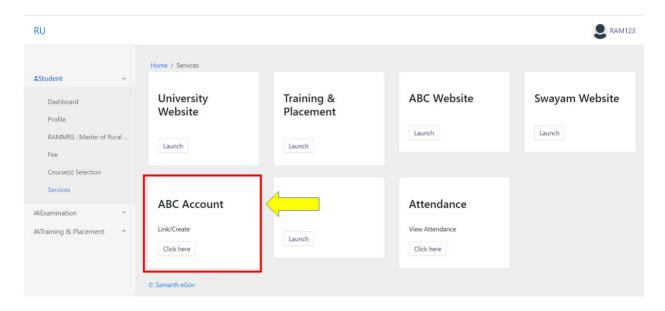
**Step 1: Log-in** to your institution's student portal using your Username and Password.



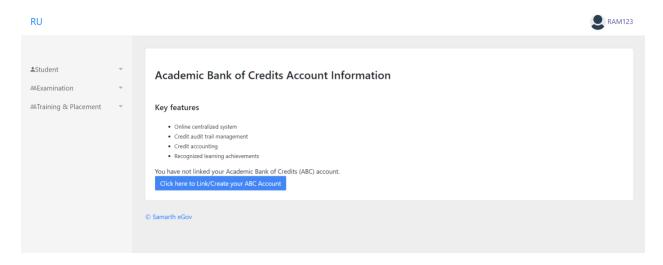
Step 2: Navigate to "Services" from the Side menu



Step 3: Click on "ABC Account"

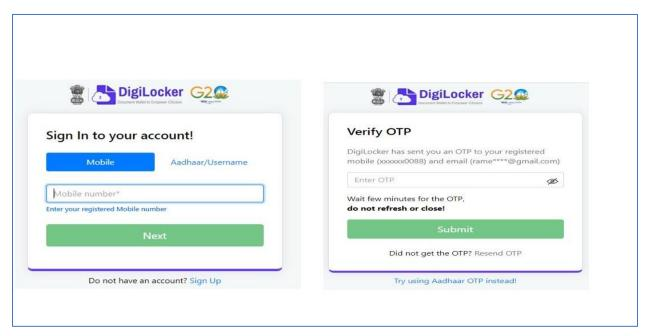


#### Step 4: Click on "Link/Create ABC Account"

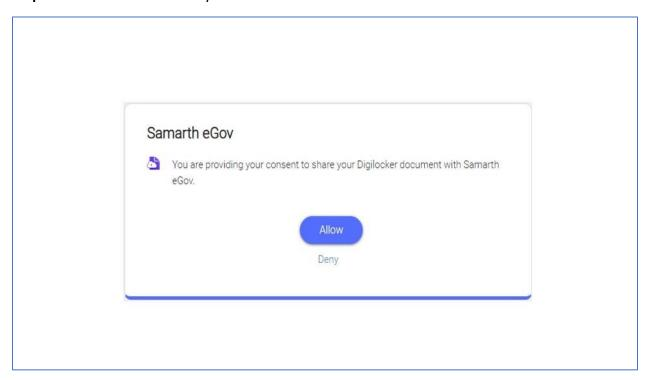


#### Step 5: Enter your "Mobile No./Aadhar No./Username" on Digilocker Page.

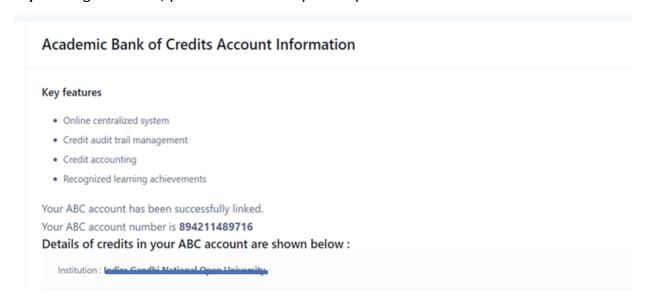
First time users can create their Digilocker account using Mobile no. Or Aadhar No.



**Step 6:** Click "Allow" to fetch your ABC ID to Samarth.



**Step 7:** Congratulations, you have successfully linked your ABC and Samarth Accounts.



**Note:** In case of details mismatch the page will display "There is a discrepancy in your details". Please contact your institute in this case and they will be able to link your ABC account after verifying details.

